

# **Hydraulic Door Closers**

# 7726 Door Closer Series

A range of adjustable power door closer units suitable for architectural and commercial applications.

# **Standard Features**

Stainless Steel Cover.

2 – 6 Power Adjustable.

Delayed Action.

Adjustable Backcheck.

Speed Controls.

Overload Protection.

Non-Handed.

Regular, Parallel & Over Door mounting.

### **Hold Open**

Hold open can be set at any angle up to 150° of opening.

#### **Standard Finishes**

Satin Stainless Steel Polished Stainless Steel Bright Gold SSS PSS GLD FIRE RATED

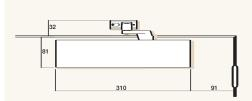
Approved on fire door assemblies up to 4HR, in accordance with Australian Standards
AS1905 Part 1 – Fire Resistant Doors 1984.



#### 7726 Standard Arm

Closer installed on pull side of door.

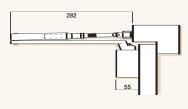
This mounting position permits opening of 180°.

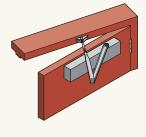


#### Part Numbers

 Non hold open
 7726

 Hold Open
 7726H

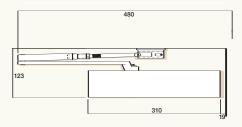




#### 7726 Parallel Arm

Closer installed on push side of door.

This mounting position permits opening of 180°.

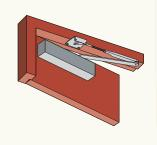


# Part Numbers

 Non hold open
 7726

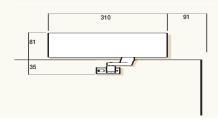
 Hold Open
 7726H





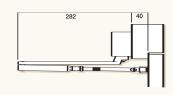
#### 7726 Over Door Mounting

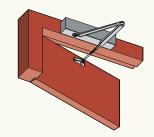
Closer installed on push side of door and top rail where conditions do not allow parallel mounting. This mounting position permits opening of 180°.



# Part Numbers

Non hold open 7726 Hold Open 7726H





An ASSA ABLOY Group brand ASSA ABLOY 7



# **Hydraulic Door Closers**

# 7726 Slide Arm Door Closer Series

The Slide Arm Series permits smoother opening by way of reducing power as the door opens. Ideally suited for schools, hospitals or doors where children, disabled or the aged may enter.

#### **Standard Features**

Stainless Steel Cover.

2 - 5 Power Adjustable.

Delayed Action.

Adjustable Hold Open (Inclusive).

Adjustable Backcheck.

Speed Controls.

Overload Protection.

Non-Handed.

Regular & Over Door mounting.

#### **Hold Open**

Hold open angle is the same as opening angle.

#### **Standard Finishes**

Satin Stainless Steel SSS
Polished Stainless Steel PSS
Bright Gold GLD

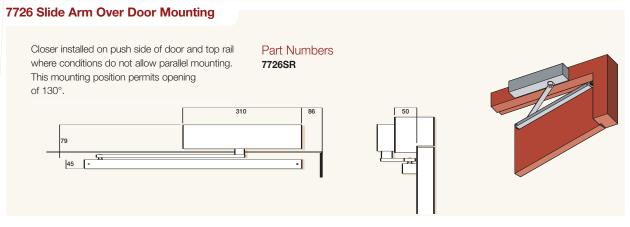
# FIRE RATED

Approved on fire door assemblies up to 4HR, in accordance with Australian Standards AS1905 Part 1 – Fire Resistant Doors 1984.



# Closer installed on pull side of door. This mounting position permits opening of 175°. Part Numbers 7726SR

# Closer installed on push side of door. This mounting position permits opening of 130°. Part Numbers 7726SR 7726SR





# **Hydraulic Door Closers**

### 7714 Door Closer Series

A range of adjustable power door closer units suitable for architectural and commercial applications.

# **Standard Features**

Stainless Steel Cover.

1 – 4 Power Adjustable.

Delayed Action.

Hold Open.

Adjustable Backcheck.

Speed Controls.

Overload Protection.

Non-Handed.

Regular, Parallel & Over Door mounting.

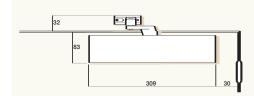
## **Hold Open**

Hold open can be set at any angle up to 150° of opening.

# 7714 Standard Arm

Closer installed on pull side of door.

This mounting position permits opening of 180°.



#### Standard Finishes

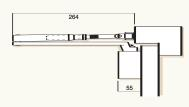
Satin Stainless Steel Polished Stainless Steel Bright Gold SSS PSS GLD FIRE RATED

Approved on fire door assemblies up to 4HR, in accordance with Australian Standards AS1905 Part 1 – Fire Resistant Doors 1984.



# Part Numbers

Non hold open 7714
Hold Open 7714H

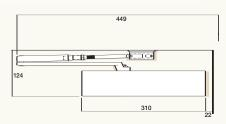




#### 7714 Parallel Arm

Closer installed on push side of door.

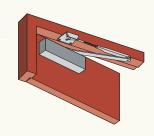
This mounting position permits opening of 180°.



# Part Numbers

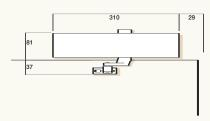
Non hold open **7714**Hold Open **7714H** 





#### 7714 Over Door Mounting

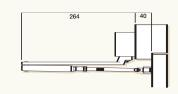
Closer installed on push side of door and top rail where conditions do not allow parallel mounting. This mounting position permits opening of 180°.

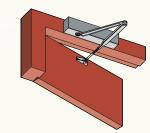


#### Part Numbers

 Non hold open
 7714

 Hold Open
 7714H





An ASSA ABLOY Group brand ASSA ABLOY